# **DATA SHEET**

This information may not, in whole or in part, be copied, photocopied, reproduced, translated or reduced to any electronic medium or machine-readable form without the prior written consent of Hatteland Display AS.

The products may not be copied or duplicated in any way.



Manufacturer: Hatteland Display AS

Product: 19.0 inch Maritime Multi Display (MMD)

Type: JH 19T14 MMD-Mxx-Sxxx (Slim Frame)

Last Revised: 28 Oct 2015

Revision#: **09** 

# 19.0 inch Maritime Multi Display (MMD) - Series 1

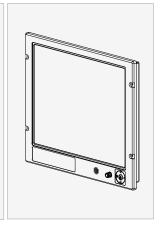
#### **Features:**

The Series 1 Maritime Multi Display (MMD) models are delivered with Multi-power (AC and DC power input built in) ensuring that they are compatible with all power systems on all vessels. It will automatically switch to whatever power is connected, making it highly flexible for shipbuilders and system integrators alike.

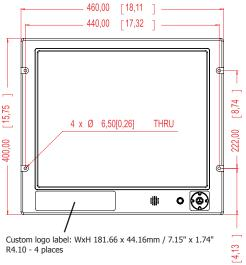
Signal input/output options can be increased upon request by using the Multifunction Connector, which allows the connection of many common signal types through a single cable connection, for common signals such as; Composite Video Input, Touch Screen and Serial Communication. Connections in addition include DVI-I in, RGB out, RGB in, IEC outlet and USB I/O. The models provide Picture-By-Picture (PBP) and Picture-In-Picture (PIP) functionality.

The unit features LED Backlight Technology instead of traditional CCFL Backlighting which increases the light intensity life time. Further, all models and variations can be offered with Optical Bonding Technology that mitigates screen misting. By factory standards the unit is ECDIS Compliant.

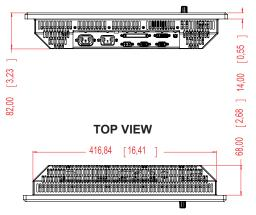
Note: This 19.0 inch Slim model has the same panel cutout as the JH 17T02 MMD (17 inch display).



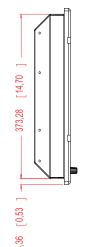
# FRONT VIEW ----- 460,00 [18,11 ]



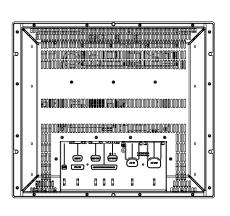
#### **BOTTOM VIEW**

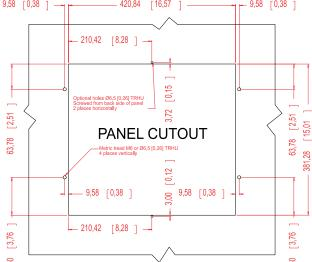


#### SIDE VIEW



## BACK VIEW





Dimensions might be shown with or without decimals and indicated as mm [inches]. Tolerance on drawings is +/- 1mm. For accurate measurements, check relevant DWG file.

# HATTELAND® DISPLAY

### **TFT Technology:**

- High Quality TFT with LED Backlight Technology
- 19.0 inch viewable image size, Aspect Ratio 5:4
- TFT active-matrix liquid crystal panel
- MVA (Multi-domain Vertical Alignment) LCD Technology

#### **TFT Characteristics:**

• Native Resolution : 1280 x 1024

Pixel Pitch (RGB)
Response Time
: 0.294 (H) x 0.294 (V) mm
: 20ms (typical), "black" to "white"

Contrast Ratio : 1500:1 (typical)
 Light Intensity Standard : 350 cd/m² (typical)

• Viewable Angle : +/- 85 deg. (typical) (Up/Down/Left/Right)

• Active Display Area : 376.32 (H) x 301.056 (V) mm

• Max Colors : 16.7 million

#### **Synchronisation:**

#### Sync Signal:

- Digital separate synchronisation
- · Composite synchronisation
- · Synchronisation on green.
- Auto detects VGA -> WUXGA, interlaced and non interlaced

• Video Signal : Analog RGB 0,7Vp-p

: Input Impedance 75 Ohm

#### **Synchronisation Range:**

Horizontal
 15,0 kHz to 91,1 kHz
 Vertical
 60 Hz\* to 85 Hz
 Recommended for optimum picture quality

#### **Supported Signals:**

#### **Resolutions:**

VGA : 640 x 480 (including 640 x 350)
 SVGA : 800 x 600 (including 720 x 400)

XGA
 SXGA
 1280 x 1024\*
 UXGA
 1600 x 1200
 WUXGA
 1920 x 1200

\* Recommended for optimum picture quality. (60 Hz only)

#### Video Signals (with Multifunction Cable):

• Interlaced NTSC and PAL/SECAM video

Composite video

#### **Power Specifications:**

#### **Multi-Power Supply:**

• 115&230VAC - 50/60Hz + 24 VDC - JH 19T14 MMD-Mxx-Sxxx

You may connect either AC power or DC power or both. In case both sources are connected, power will be sourced from the AC input. If AC input is lost, there will be a uninterrupted switch-over to DC input.

#### **Power Consumption:**

Operating : 50W (TYP) - 60W (MAX)

#### **Physical Considerations:**

- 460.00 (W) x 400.00 (H) x 82.00 (D) mm
- 18.11" (W) x 15.75" (H) x 3.23" (D)
- Weight: 10 kg (approx)

#### **Signal Terminals:**

• DVI-I Signal IN : 1 x 29p DVI Female (or as RGB IN with adapter)

• RGB Signal IN : 1 x 15p HD D-SUB (female)

RGB Signal OUT
 Multifunction
 1 x 15p HD D-SUB (female) - Clone of RGB IN\*\*
 1 x 160p D-SUB (female) - Also see table below
 USB I/O
 1 x TYPE B Conn. (female) Reserved for future use

• AC Power IN : 1 x Std IEC Inlet

• AC Power OUT : 1 x Std IEC Outlet (5A Max)

• DC Power IN : 1 x 2p D-SUB Connector (male) - Amphenol FCC17

\*\*Tested at recommended resolutions. The RGB output signal is at same resolution and sync as the RGB input. The output is working even if the display unit is turned off, but power cable/supply must be connected/provided.

#### **Multifunction Cable:**

Available factory standard cables, 30cm [11.81"] in length.

VSD100692-1 : 1 x 9P D-SUB (female) - RS-232 (COM1)
 VSD100692-3 : 1 x 9P D-SUB (female) - RS-232 (COM1) : 1 x 9P D-SUB (female) - RS-232 (COM Touch Screen) : 3 x BNC (female) (Composite Video in)
 VSD100692-4 : 1 x 9P D-SUB (female) - RS-232 (COM1) : 3 x BNC (female) (Composite Video in)

Customized cables are possible to support more built-in signals, like: RS-485, RS-422/RS-485, Buzzer, ON/OFF, Touch (PS/2), 1 x S-Video IN, Remote External User Controls, Alternative Keypad interface (i2c) and reserved for other signals. Custom cable lengths can be manufactured.

#### **User Controls:**

#### On front bezel - Keypad control (IP66) xxx-xxAx models:

- Power On/Off and On Screen Display Menu (push button)
- Brightness Control (up/down push buttons)
- Hotkeys (left/right push buttons)
- Mode Status Red/Green/Orange Illuminated LED-Ring Indicator

# On front bezel - Potmeter control (IP66) xxx-xxBx models:

- Power On/Off and On Screen Display Menu (push button)
- Brightness Control (rotary control) and Hotkeys (left/right push buttons)
- Mode Status Red/Green/Orange Illuminated LED-Ring Indicator
- Speaker / Buzzer

#### **Environmental Considerations:**

• Operating : Temperature -15 deg. C to +55 deg. C

- Humidity up to 95%

• Storage : Temperature -20 deg. C to +60 deg. C

- Humidity up to 95%

• IP Rating : Protection (EN60529): IP66 front - IP20 rear

• Compass Safe Dist.: JH 19T14 MMD-xxx-Sxxx Std: 65cm Steering: 35cm

#### **Lifetime Considerations:**

Even although the test conditions for bridge units provide for a maximum operating temperature of 55°C, continuous operation of all electronic components should, if possible, take place at ambient temperatures of only 25°C. This is a necessary prerequisite for long life and low service costs.

#### **Available Accessories:**

- Cables = Custom Multifunction Cable to support more signals
- JH 19TWC STD-C1= Water Cover
- JH 19TBR STD-B1 = Mounting Bracket
- JH MMDROSTD-A1= Rotary Bracket
- JH 19VED STD-B1 = VESA Bracket
- JH 19TSV STD-B1 = Sun Visor
- JH 17TAP STD-A1 = Adapter frame for 19" RACK
- \*Please see user manual for drawings/measurements.

#### **Factory Options:**

- Resistive\* or Capacitive Touch Screen / Optical Bonding Technology\*
- Color Calibrated models (ECDIS)

\*Note that all 19 inch with resistive touch screens can not be combined with bonding.

For a full overview, please review our typenumber sheet found on our website:  $\label{typer} $$ $$ http://www.hatteland-display.com/pdflink/ind100780-1.php$ 

# TESTING/APPROVALS & CERTIFICATES

This product have been tested / type approved by the following classification societies

IEC 60945 4th (EN 60945:2002)
ABS - American Bureau of Shipping
EU RO MR - Mutual Recognition

ClassNK - Nippon Kaiji Kyokai BV - Bureau Veritas

**GL** - Germanischer Lloyd **CCS** - China Classification Society

**DNV** - Det Norske Veritas

LRS - Lloyd's Register of Shipping